CITY OF MARKHAM – WATER SAMPLING PROGRAM

January 1 to December 31, 2024

To comply with the Ontario Drinking Water System Regulation, Markham collects and tests water samples throughout its distribution system at a total of 107 locations. The 107 sample locations are strategically selected and evenly distributed to ensure Markham gets the best representation of the water distribution system. Sampling is rotated through the 107 locations and the drinking water is tested for Chlorine residual, Bacteria, Trihalomethanes (THM), Haloacetic Acids (HAA), Nitrosodimethylamine (NDMA), Nitrites & Nitrates, Lead, and Organics & Inorganics in compliance with Ontario Regulation 170/03. The samples are collected by licensed Waterworks operators and analyzed by an accredited and provincially licensed Laboratory.

Waterworks follows rigorous testing and compliance procedures. The City reports any adverse sampling results that occur to the York Region Medical Officer of Health and to the Ministry of Environment, Conservation and Parks (MECP) and immediately undertakes the necessary corrective action. Re-samples are taken following the corrective action(s) and tested until two consecutive samples are within acceptable parameters.

Summary of the sampling for 2024 follows:

Sampling Program:

Total Number of Samples collected and tested in 2024= 7,131

Adverse Test Results:

Total Number of Adverse Water Quality Incidents (AWQI) = 19

Breakdown of Adverse Results:

Total adverse due to Microbiology Exceedances = 14 Total adverse due to low Chlorine Residual = 2

Total adverse due to Observation during Watermain Break = 3

The drinking water distributed to the City of Markham residents in 2024 was safe to drink and met all drinking water requirements. During 2024 the operation of the water distribution system, there were very few adverse sample incidents (0.22%) of all system samples undertaken) and when these occurred, they were immediately resolved. The drinking water system is maintained by Waterworks with continual improvements and programs in place to ensure water of the highest quality.

ANNUAL REPORT

Drinking-Water System Number: Drinking-Water System Name: Drinking-Water System Owner: Drinking-Water System Category:

Period being reported:

220004162
Markham Distribution System
The Corporation of the City of Markham
Large Municipal Residential System
January 1, 2024 to December 31, 2024

<u>Complete if your Category is Large Municipal</u> Residential or Small Municipal Residential

Does your Drinking-Water System serve more than 10,000 people? Yes [x] No []

Is your annual report available to the public at no charge on a web site on the Internet? Yes [x] No []

Location where Summary Report required under O. Reg. 170/03 Schedule 22 will be available for inspection.

- <u>www.markham.ca</u>
- 8100 Warden Ave. Environmental Services Department, Waterworks Division

Complete for all other Categories.

Number of Designated Facilities served:

Not applicable

Did you provide a copy of your annual report to all Designated Facilities you serve?

Yes [] No []

Number of Interested Authorities you report to: Not applicable

Did you provide a copy of your annual report to all Interested Authorities you report to for each Designated Facility? Yes [] No []

Note: For the following tables below, additional rows or columns may be added or an appendix may be attached to the report

List all Drinking-Water Systems (if any), which receive all of their drinking water from your system:

Drinking Water System Name	Drinking Water System Number
Not applicable	

Did you provide a copy of your annual report to all Drinking-Water System owners that are connected to you and to whom you provide all of its drinking water?

Yes [] No [] Not applicable [x]

Indicate how you notified system users that your annual report is available, and is free of charge.

[x] Public access/notice via the web	
[x] Public access/notice via Government Office	
[] Public access/notice via a newspaper	
[x] Public access/notice via Public Request	
[] Public access/notice via a Public Library	
[] Public access/notice via other method	

Describe your Drinking-Water System

The City of Markham's distribution system is an extension of the Toronto and York Region distribution systems. Raw surface water from Lake Ontario is disinfected, treated and tested rigorously by the City of Toronto and Peel Region for microbiological, organic and inorganic parameters prior to reaching the York Region distribution system. Markham is supplied with treated water via feeder mains from Toronto and Peel Region. York Region distribution system acts as a wholesale supplier of water and provides further testing, storage and pressure boosting for the Markham system.

Markham's Distribution System provides treated water to approximately 365,051 residents and is comprised of approximately 1,102.8 kilometers of various size watermains, 11,332 watermain valves and 8,937 municipal fire hydrants. Markham is a distribution only system, without pumping and storage facilities. Markham's drinking water within the distribution system is tested for standard parameters, in compliance with Ontario Regulation 170/03. The samples are collected by licensed Waterworks operators and analyzed by an accredited and provincially licensed Laboratory.

List all water treatment chemicals used over this reporting period

Not applicable; treatment chemicals are introduced at various sources by the City of Toronto, Peel Region and York Region only.

Were any significant expenses incurred to?

- [x] Install required equipment
- [x] Repair required equipment
- [x] Replace required equipment

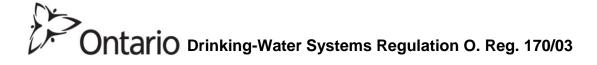
Please provide a brief description and a breakdown of monetary expenses incurred

Cathodic Protection of Iron Watermains	= \$461,737
Water Meter Replacement/Upgrades	= \$922,506
Watermain Replacement	= \$355,529
Watermain Replacement Design for 2024	= \$265,689
Curb Box Inspection and Replacement	= \$584,674



Provide details on the notices submitted in accordance with subsection 18(1) of the Safe Drinking-Water Act or section 16-4 of Schedule 16 of O.Reg.170/03 and reported to Spills Action Centre

Incident Date and Parameter Result Unit of Corrective **Corrective Action** Action **AWQI#** Measure Date **February 22, 2024** Low 0.05 **Flush Mains February 22, 2024 Milligrams** (AWOI #164508) **Chlorine** per litre and Resample February 27, 2024 Total No Data colony **Flush Mains** February 27, 2024 Coliform and Resample Overgrow forming units per 100 millilitres **April 15, 2024 On-Site** n/a N/A Repair **April 17, 2024** Observation (AWQI #164807) Watermain, (CAT 2) **Flush Mains** and Resample **Low Chlorine** 0.07 May 28, 2024 **Milligrams Flush Mains** May 28, 2024 (AWQI #165048) per litre and Resample July 3, 2024 Total Flush Mains July 3, $\overline{2024}$ 1 colony Coliform (AWQI # 165425) forming and Resample units per 100 millilitres July 9, 2024 Total 150 **Flush Mains** colony July 9, 2024 (AWQI # 165507) **Coliform** forming and Resample units per 100 millilitres July 16, 2024 **Total** 1 colony Flush Mains July 16, 2024 (AWQI # 165613) **Coliform** forming and Resample units per 100 millilitres July 16, 2024 **Flush Mains Total** 2 colony July 16, 2024 (AWQI # 165614) **Coliform** forming and Resample units per 100 millilitres July 16, 2024 **Total** 1 colony **Flush Mains** July 16, 2024 (AWQI # 165615) **Coliform** forming and Resample units per 100 millilitres July 16, 2024 **Total** 1 colony **Flush Mains** July 16, 2024 (AWQI # 165617) **Coliform** forming and Resample units per 100 millilitres August 07, 2024 **Total** 2 colony **Flush Mains** August 07, 2024 (AWQI # 165917) Coliform forming and Resample units per 100 millilitres



August 7, 2024 (AWQI # 165918) August 20, 204 (AWQI # 166043)	Total Coliform Total Coliform	9 15 15	colony forming units per 100 millilitres colony forming	Flush Mains and Resample Flush Mains and Resample	August 7, 2024 August 20, 2024
	E. coli		units per 100 millilitres	-	
September 1, 2024 (AWQI # 166174)	On-Site Observation (CAT 2)	N/A	N/A	Repair Watermain, Flush Mains and Resample	September 1, 2024
September 13, 2024 (AWQI # 1- AR4TTI)	On-Site Observation (CAT 2)	N/A	N/A	Repair Watermain, Flush Mains and Resample	September 13, 2024
October 1, 2024 (AWQI # 166514)	Total Coliform E. coli	1	colony forming units per 100 millilitres	Flush Mains and Resample	October 1, 2024
October 16, 2024 (AWQI # 166664)	Total Coliform	12	colony forming units per 100 millilitres	Flush Mains and Resample	October 16, 2023
October 16, 2024 (AWQI # 166665)	Total Coliform	8	colony forming units per 100 millilitres	Flush Mains and Resample	October 16, 2023
November 12, 2024 (AWQI # 166875)	Total Coliform	1	colony forming units per 100 millilitres	Flush Mains and Resample	November 12, 2024

Microbiological testing done under the Schedule 10, 11 or 12 of Regulation 170/03,

during this reporting period.

	Number of Samples	Range of E.coli Or Fecal Results (minimum #) - (maximum #)	Range of Total Coliform Results (minimum #) - (maximum #)	Number of HPC Samples	Range of HPC Results (minimum #) - (maximum #)
Raw	N/A				
Treated	N/A				
Distribution	1,881	0	0 – 150	626	0 - 740

Operational testing done under Schedule 7, 8 or 9 of Regulation 170/03 during the

period covered by this Annual Report.

ν (γ	Number of Grab Samples	Range of Results (minimum #)-(maximum #) (in milligrams per litre)
Turbidity	Not applicable	
Chlorine	8,760 (Chlorine Analyzer) 4,373(Grab)	Combined: 0.08.mg/L – 2.00
Fluoride (If the DWS provides fluoridation)	Not applicable	

NOTE: For continuous monitors use 8760

NOTE: Record the unit of measure if it is **not** milligrams per litre.

Summary of additional testing and sampling carried out in accordance with the

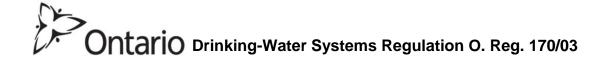
requirement of an approval, order or other legal instrument.

Date of legal instrument	Parameter	Date Sampled	Result	Unit of Measure
issued				
N/A				

Summary of Inorganic parameters tested during this reporting period or the most

recent sample results

<u>Parameter</u>	Sample Date	Result Value	Exceedance
		(measured in micrograms per litre)	
Antimony	April 23, 2024	less than 0.50	No
Arsenic	April 23, 2024	less than 1.0	No
Barium	April 23, 2024	23	No
Boron	April 23, 2024	21	No
Cadmium	April 23, 2024	less than 0.090	No
Chromium	April 23, 2024	less than 5.0	No
*Lead	See Summary Below		
Mercury	April 23, 2024	less than 0.1	No
Selenium	April 23, 2024	less than 2.0	No
Sodium	Not applicable		
Uranium	April 23, 2024	0.34	No
Fluoride	Not applicable		
Nitrite	November 19, 2024	less than 1.0	No
Nitrate	November 19, 2024	10.0	No



*Summary of Lead testing under Schedule 15.1 during this reporting period

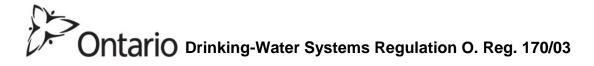
(applicable to the following drinking water systems; large municipal residential systems, small municipal residential systems, and non-municipal year-round residential systems)

Location Type	Number of Samples	Range of Lead Results (minimum to maximum)	Number of Exceedances
	Samples	(IIIIIIIIIIIIIIIIIIIIIIIIIIIIIIIIIIIII	Exceedances
Plumbing	0	Not applicable	Not applicable
Distribution	20	Minimum was less than 0.0005 milligrams per litre Maximum was 0.0017 milligrams per litre	0

The City of Markham was granted relief from regulatory requirements contained in Schedule 15.1 of O. Reg. 170/03. This includes no lead testing from plumbing servicing of private residences, no lead testing from plumbing servicing non-residential buildings and reduced lead testing from distribution locations (10 per period). This reduced sampling was granted for the two periods of sampling in 2023, December 15, 2022 to April 15, 2023 and June 15, 2023 to October 15, 2023.

<u>Summary of Organic parameters sampled during this reporting period or the most recent sample results</u>

Parameter	Sample Date	Result Value	Exceedance
		(measured in	
		micrograms per litre)	
Alachlor	April 23, 2024	less than 0.50	No
Atrazine + Metobolites	April 23, 2024	less than 1.0	No
Azinphos-methyl (Guthion)	April 23, 2024	less than 2.0	No
Benzene	April 23, 2024	less than 0.10	No
Benzo(a)pyrene	April 23, 2024	less than 0.0050	No
Bromoxynil	April 23, 2024	less than 0.50	No
Carbaryl	April 23, 2024	less than 5.0	No
Carbofuran	April 23, 2024	less than 5.0	No
Carbon Tetrachloride	April 23, 2024	less than 0.10	No
Chlorpyrifos	April 23, 2024	less than 1.0	No
Diazinon	April 23, 2024	less than 1.0	No
Dicamba	April 23, 2024	less than 1.0	No
1,2-Dichlorobenzene	April 23, 2024	less than 0.20	No
1,4-Dichlorobenzene	April 23, 2024	less than 0.20	No
1,2-Dichloroethane	April 23, 2024	less than 0.20	No
1,1-Dichloroethylene	April 23, 2024	less than 0.10	No
Dichloromethane	April 23, 2024	less than 0.50	No
2-4 Dichlorophenol	April 23, 2024	less than 0.25	No
2,4-Dichlorophenoxy acetic acid (2,4-D)	April 23, 2024	less than 1.0	No
Diclofop-methyl	April 23, 2024	less than 0.90	No
Dimethoate	April 23, 2024	less than 2.5	No
Diquat	April 23, 2024	less than 7.0	No
Diuron	April 23, 2024	less than 10.0	No



Glyphosate	April 23, 2024	less than 10.0	No
<u>Parameter</u>	Sample Date	Result Value	Exceedance
		(measured in	
		micrograms per litre)	
Haleoacetic Acids (HAA)	Running	5.3	No
	Annual Average of		
	Quarterly		
	Results		
Malathion	April 23, 2024	less than 5.0	No
Metolachlor	April 23, 2024	less than 0.5	No
Metribuzin	April 23, 2024	less than 5.0	No
Monochlorobenzene	April 23, 2024	less than 0.10	No
Nitrosodimethylamine	Running	0.00090	No
(NDMA)	Annual		
	Average of Quarterly		
	Results		
	Tesaits		
Paraquat	April 23, 2024	less than 1.0	No
Pentachlorophenol	April 23, 2024	less than 0.50	No
Phorate	April 23, 2024	less than 0.50	No
Picloram	April 23, 2024	less than 5.0	No
Polychlorinated Biphenyls(PCB)	April 23, 2024	less than 0.05	No
Prometryne	April 23, 2024	less than 0.25	No
Simazine	April 23, 2024	less than 1.0	No
THM	Running	13.27	No
(NOTE: show latest annual average)	Annual		
	Average of Quarterly		
	Results		
	Tesaits		
Terbufos	April 23, 2024	less than 0.50	No
Tetrachloroethylene	April 23, 2024	less than 0.10	No
2,3,4,6-Tetrachlorophenol	April 23, 2024	less than 0.50	No
Triallate	April 23, 2024	less than 1.0	No
Trichloroethylene	April 23, 2024	less than 0.10	No
2,4,6-Trichlorophenol	April 23, 2024	less than 0.05	No
Trifluralin	April 23, 2024	less than 1.0	No
Vinyl Chloride	April 23, 2024	less than 0.20	No
MCPA	April 23, 2024	less than 10.0	No

<u>List any Inorganic or Organic parameter(s) that exceeded half the standard prescribed in Schedule 2 of Ontario Drinking Water Quality Standards.</u>

Parameter	Result Value	Unit of Measure	Date of Sample
None			