

## Town Council Update

Superintendent Sony Dosanjh #1167 Inspector Brad Weick #1010

June 25th, 2024







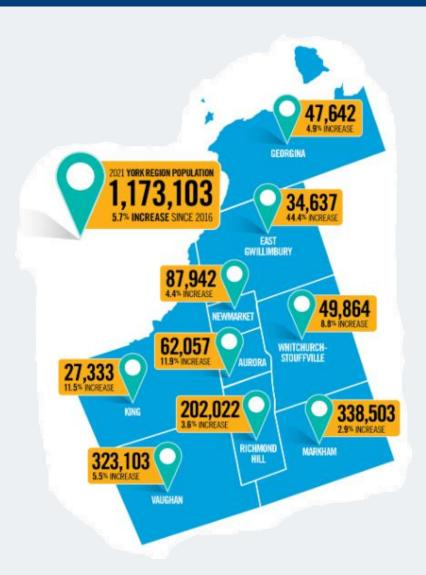


# Presentation Overview

- 1 York Region by the Numbers
- 2 Our People
- 3 YRP Business Plan
- 4 Crime Statistics Overview



## York Region by the Numbers



#### 2021 Census

Our diverse communities speak over 120 languages

The **top three non-official languages** spoken at home in York Region are Yue (Cantonese), Mandarin and Iranian Persian

**47.8**% of York Region Residents were **born outside of Canada** – the second highest proportion in Ontario

55.0% of York Region residents self-Identified as a Visible Minority

York Region median household income is \$112,000

73% of York Region residents have a post-secondary education

For the first time, the number of York Region residents aged 65+ was greater than the number of children younger than 15



## Our People 👬



2024	
Total Authorized Strength	2,491
Authorized Police Officers	1,765
Civilians	726
Auxiliary & Volunteers	332
Male/Female Officers	79%/21%
Officer Diversity	27%
Average Officer Age	41.8
Average Recruit Age	28.5
Officers with 0-9 Years of Service	42.2%
Officers with 10-19 Years of Service	36.9%
Officers 20+ Years of Service	21.9%
Officers Eligible to Retire	66
Senior Officers Eligible to Retire	17

# 6<sup>th</sup>

Largest municipal police service in Canada

65

Different languages spoken by our officers

600

Officers speak more than one language







### York Regional Police's Business Plan

Support the safety and well-being of our members and our community

Safety and Well Being

Inclusion and Belonging

Strengthen inclusion, belonging, and trust within the organization and community

Enhance services and processes to serve our community

Innovation and Continuous Improvement

Recruitment and Retention

Promote a people-first approach to recruit, retain and enhance talent to serve our community



### Markham - 5 District





# 180 Sworn Members



# 18 Sector Units 2 Supervisor Units



### Region Support

#### 5 District:

- Uniform
- Criminal Investigations Bureau
- Community Oriented Response

#### **Support Services:**

- Air Support
- Road Safety
- Search & Rescue
- Tactical & K9

#### **Investigative Support:**

- HomicideHold Up Squad
- Organized CrimeForensics
- Drugs and Vice
- Real Time Operations Centre
- Business Intelligence Technology
- Mental Health Support Team







## Community Safety is a Shared Responsibility



#### Community Safety Map

Explore Crime Data. This application is compatible with both mobile and desktop devices.



#### Theft of Vehicle Trends Dashboard

Stay informed with theft of vehicle information on mobile or desktop.



#### Subscribe to YRP's Weekly Crime Summary Email

Register HERE to receive a weekly crime summary email for your municipality.



#### Road Safety Trends – 365 Days Variance

**Impaired Operation** 



▼ -7.6% from last year (367)

Driving Disqualified/Prohibited



▲ 7.6% from last year (475)

Traffic Collision - Fatal



▲ 16.7% from last year (6)

**Stunt Driving** 



▼ -4.8% from last year (146)

**Careless Driving** 



▼ -8% from last year (739)

Traffic Collision - Personal Injury



▲ 14.1% from last year (582)

**Dangerous Driving** 



▼-13.7% from last year (124

**Graduated Licence Suspension** 



▼ -34.5% from last year (165)

Traffic Collision - Fail to Remain



▲ 14% from last year (734)

**Street Racing** 



▲ 100% from last year (0)

**Total Traffic Collisions** 



▲ 11.9% from last year (5,608)

Traffic Collision - Property Damage



▲ 11.2% from last year (4,285)



#### Crime Trends — 365 Days Variance

Assault

**1**,184

▼ -4.8% from last year (1,244)

**Drug Violations** 

**√** 140

▼ -23.1% from last year (182)

Theft Over \$5000



▲ 7.5% from last year (161)

**Attempt Murder** 



-75% from last year (8)

Robbery



▲ 30.5% from last year (118)

Homicide



▼ -60% from last year (5)

Break and Enter - Residential



▲ 25.7% from last year (343)

**Sexual Violations** 



-23.8% from last year (122)

Weapons Violations - Firearm

**F** 46

▼ -16.4% from last year (55)

Break and Enter - Commercial



▲ 10.8% from last year (176)

Theft of Motor Vehicle



▲ 2.8% from last year (1,000)

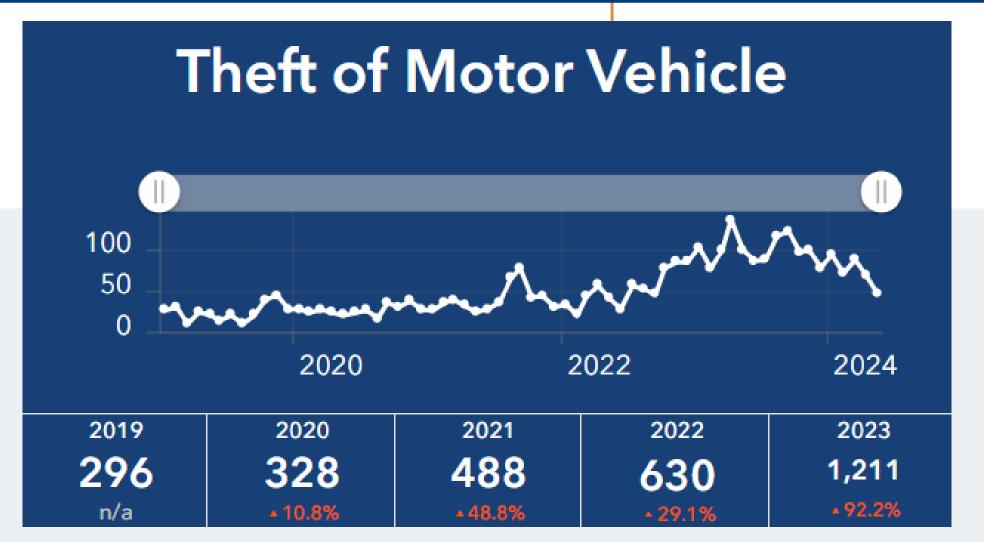
Weapons Violations - Other



-22.5% from last year (120)



#### Community Safety Data Portal — Crime Trends



Year to Date

(Trending Down)

372

**DEEDS SPEAK** 



#### Community Safety Data Portal — Crime Trends



Year to Date

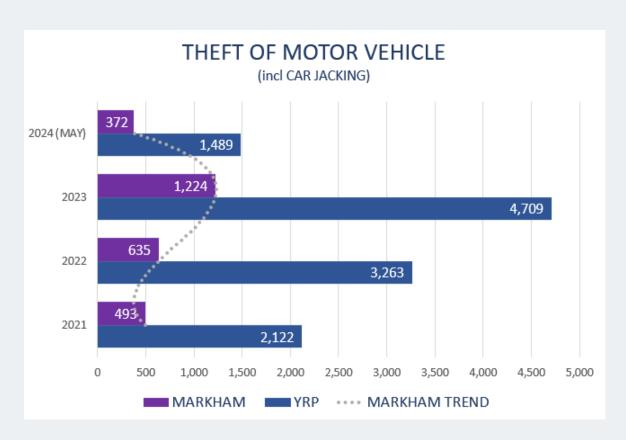
(Trending Down)

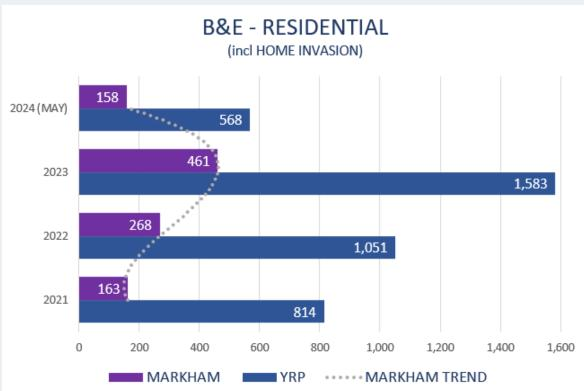
158

**DEEDS SPEAK** 



#### **Crime Statistics**







### **Crime Prevention**



- Home Security
   Camera Registry
- CCTV Project
- CPTED Programs



- Project Lifesaver
- NeighbourhoodWatch
- FraudPrevention



- Project Autoguard
- ProjectStrikeplate
- Road Safety
   Initiatives

## Supporting our Community

#### MARKHAM VILLAGE MUSIC FESTIVAL

June 14<sup>th</sup>, 2024 18:00–2300 hrs & June 15<sup>th</sup>, 2024 10:00–21:00 hrs



UNIONVILLE FESTIVAL
June 1st, 2024 09:00-17:00
June 2nd, 2024 09:00-17:00





June 28th, 2024 17:00–23:00 June 29th, 2024 11:00–23:00



### Thank you



Questions?